Rates Engagement & Contract Updates

ParentChild+

May 30, 2024

www.dcyf.wa.gov





Rate and Payment Methodology

-Inclusive of follow-ups:

- Personnel Standard Decision
- ParentChild+ Standardized Caseload
- 3. Service Delivery Cadence (10/12 month)

Budget Development

Contract Impacts, Reporting Changes, and Invoicing Next Steps

Objectives



Approach to Equity

- Are we ensuring that the rate process does not further marginalize communities of color and those whose first language is not English?
- Are we ensuring that BIPOC led/owned community agencies are not negatively impacted by the rate process? How will we know?
- Are we ensuring that rural communities and the agencies that serve them are not being disproportionately being impacted by the rates process?

Anonymous Comment and Question Board

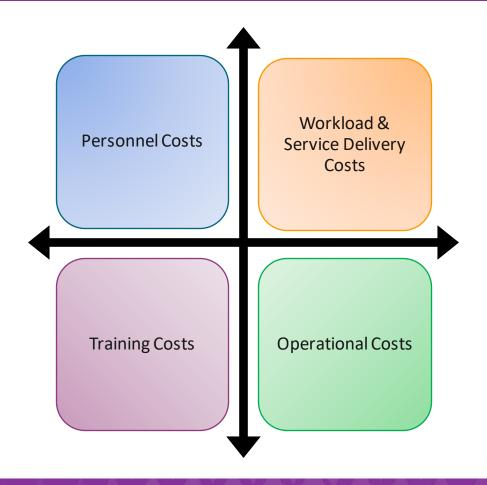


https://www.mentimeter.com/app/presentation/bl6j1f5x7wtbof7fyht5j5a8fegpjqib/first/edit



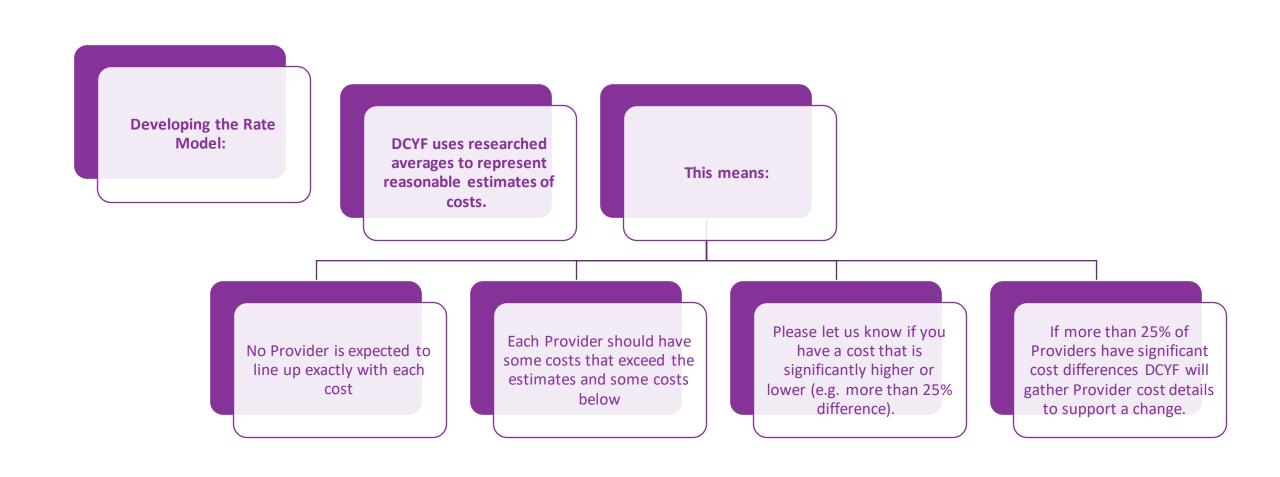



Rate = Personnel Costs + Workload & Service Delivery Costs + Operational Costs





Rate Model Context





Personnel Costs

| Wages | Taxes | Benefits |
|--|---------------------------|--------------------------|
| Massachusetts Institute of Technology (MIT) Living Wage & SOC Code | Federal | Health Insurance |
| Regionalized | Payroll | Personal Time Off |
| | Business and Occupational | Holidays |
| | | Professional Development |



Workload + Service Delivery

Model Fidelity Requirements

DCYF Requirements (non-model requirements)

Management
Training & Meetings

Caseload Ratios

Early Learning Specialist 1:13 families

Coordinators (supervisor) 1:3

Program Manager 1:20

PBC/CQI

Executive/Director

Administrative/data entry

Visit Materials (VSMs)

Workload

Training Costs

Operational Costs

Operational Costs

Office & Utilities (Office phone, electric, internet)

Office Supplies

Insurance (property and liability)

Bookkeeping and Accounting

HR & Payroll

Staff Equipment (phones, laptops, etc.)

Cost of Trainings (external trainings)

Recruitment Employment Ads

Recruitment Materials

General Operations

Operational Costs

Operational Costs

Training Costs

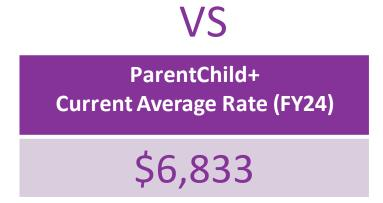


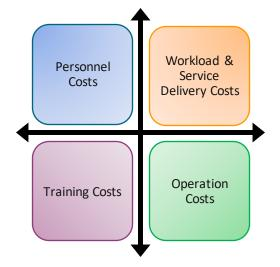
ParentChild+ Case Rate

| ParentChild+ School Year Rate September - June | ParentChild+ Summer Rate July - August |
|--|--|
| \$12,918 | \$7,316 |
| \$1,076 per month September to June | \$609.67 per month July and August |

ParentChild+
New <u>Average</u> Rate

\$11,984 (\$998.67 per month)





Direct Billables

Direct Billables ~5% of slot budget

Model Fees (affiliate fees)

Model Training & Certification Fees

Model Specific Costs that are not included in the per family supplies

Travel

Mileage for home visits
Travel costs for model training
Travel costs for HVSA meetings

Screening Tools

Budget-Based direct reimbursement with supporting documentation.

Payment Methodology

Current Payment Methodology

Cost Reimbursement

Detailed Annual Budget

Each month, Providers invoice and are paid allowable, allocable costs incurred in delivery of the services outlined in the contract.

Supporting documentation for each expense is submitted with the invoice

NEW Payment Methodology

| Monthly Payment for Each Actively Engaged Family | | Direct Billables |
|--|-------------------------------|------------------|
| Capacity (35%) per slot | Service (65%) per slot | Budget-Based |



Payment Methodology Implementation Schedule

NEW

| Month | Jul 24 | Aug 24 | Sept 24 | Oct 24 | Nov 24 | Dec 24 |
|------------------|--|--|--|--|--|--|
| Payment Basis | Slot Based + Direct Billables | Slot Based + Direct Billables | Slot Based + Direct Billables | Capacity + Service Delivery + Direct Billables | Capacity + Service Delivery + Direct Billables | Capacity + Service Delivery + Direct Billables |

Fiscal Year 25 LIA Contract Impacts

Contract/Budget Development

- DCYF developing modified PCQ and Budget worksheet to support contract
 - Funded slots
 - Staffing plan
 - Budget for Direct Billables
- New invoicing method aligned with rate implementation
 - July-September (Slot Rate)
 - October-June (Hybrid Case Rate)
- Updated reporting to align with rates billing

Contract/Budget Development

- PCQ: Confirm caseload numbers, staffing and service area
- Rates Direct Billables Budget Worksheet supports LIA in determining the direct billables payments point(s) and establishes the budget cap
 - Model Fees and other associated model costs.
 - Model Training Fees
 - Travel for home visits, model training
 - Screening tools
- Incorporated into SOW and Budget

SFY25
Anticipated
Statement of
Work
Changes

Definitions

Reordering

Staffing

Assessments and Screening in Home Visits

Data submission to DOH for those not using Visit Tracker

CQI and Technical Assistance

Financial clarifications

Publicity Suggested Language

Reporting updates

Concrete Goods coming later in FY25

Updating Definitions – Active Engagement (Section 1)

Actively Engagement = Active/Visited + Active/Encountered

- Tracking engagement monthly (no longer quarterly)
- Active engagement 2 separate components to be tracked <u>separately</u>
 - Active/Visited = Received model defined home visit during the reporting month
 - Active/Encountered = Received an encounter but no home visit during the reporting month

Re-Ordering Sections

Participants: Slots,
Service Area, Priority
Populations, Focus
Populations – Section 4

Outreach, Recruitment, Enrollment and Retention combined – Section 6

New Performance Award Section – Section 13

Staffing: Standardized Caseload

- •PC+- 1.0 FTE Early Learning Specialists caseload = 13 families
- •Your FY25 Slots will be calculated using your currently funded FTE count (as presented in your FY24 PCQ, whether positions were vacant or filled)
- •If your current funded caseload is above that standard caseload, on July 1, 2024, your contract slots will be reduced to align with the standard. Over time, you'll reduce family participation through attrition.
- •If your current funded caseload is lower than the standard caseload, your contract slots will increase when your contract moves into rates, and over a realistic time frame you will ramp up the number of families served.

Model-Required Assessments

HVSA Orientations, Leadership Orientations

Home Visitor Readiness (Safety)

Perinatal Mental Health for Home Visitors DV Assessment and Response, Safety Planning with Families HVSA Required Screenings and Assessments

Data System, Data Requirements

COI

HVSA Webinars and Meetings, including Biannual Training and Learning Supports

Staffing: Required
Training/Meetings
- Specified
(Section 4)

All HVSA (at least one program lead; DCYF approval for more than 2 staff)



For those not in Visit Tracker: Monthly Data Submission (Section 9)

- Work with DOH to create the systems for monthly data sharing
- Beginning January 1, submit monthly data to DOH over MFT
- Impact
- All LIAs will have the same schedule of data submission
- More timely tracking of active engagement and aligned measures
- Shorter turnaround times for data dashboards and other data products – dashboards will be more "current"

CQI (Section 10) and Technical Assistance (Section 11)

Alignment of CQI work with Technical Assistance Plan

- Level of CQI Coaching will Align with TA Coaching
- CQI to focus on family engagement if LIA is below 85%

Submit TA Plan developed with Start Early to DCYF with November Monthly Report

 Continue to report on progress on TA Plan in Quarterly Progress Reports

Assessments and Screening – Specified (Section 7)

- Depression Screening
- Well-Child Visits
- Parent Child Interaction
- Early Language and Literacy Activities
- Child Developmental
 Screening
- Intimate Partner Violence Screening
- Breastfeeding
- Seeking consent for data matching on interactions with Child Protective Services

Financial Clarifications (Section 12)

Track funding sources
uniquely within financial
systems; no comingling with
funding sources outside of
the HVSA (not new, just
clarified)

Federally recognized indirect rate increases to 15% on October 1, 2024.

Performance Award Section moved into new Section 13 (no changes)

Fair Wage: Agreement to pay, on average, the home visitor wage used to build the rate model (may need to phase in over time)

Financial/Rates(Section 12) - Monthly Invoicing

- Service Families Actively Engaged: by Visited and Encountered;
- Capacity (TBD)
- Direct Billables Payment with backup detailing expenses
 - Model Fees and other associated model costs
 - Model Training Fees
 - Travel for home visits, model training
 - Data system fee
 - Screening tools
- Performance Awards (no change)
- Backup
 - Service Verified with PSRS Monthly Enrollment Report Visited + Encountered Counts
 - Capacity TBD
 - Direct Billables detailed summary of expenses in these categories as produced by your fiscal system

Publicity/Acknowledgement of Funding (Section 13)

- Added suggested language to press releases, reports, publicity
 - All: This program is supported in part by funding from the Washington State Department of Children, Youth & Families.
 - TANF funded: This program is supported in part by funding from the Washington State Department of Children, Youth & Families and the Department of Social and Health Services.
 - MIECHV funded: This program is supported in part by funding from the Washington State Department of Children, Youth & Families through their HRSA MIECHV grant.

Reporting Changes (PSRS)

Monthly Reporting on Active Engagement (Active/Visited and Active/Encountered, separate)

Monthly details of Home Visitor and Supervisor Staffing (no longer quarterly)

Outreach Plan moved out of PCQ and into Q1 Report

Monthly specifics on community and systems engagement (no longer quarterly)

More streamlining of monthly and quarterly reports –sharing in July Office Hours

Fall Amendment Concrete Goods TBD

• Plan for Concrete Goods in the Fall (direct billable) - TBD



Invoicing

Invoicing – A-19

| Payment Points | Backup Documentation |
|---|----------------------|
| Capacity (35%) per slot | PSRS Monthly Report |
| Service (65%) per slot | PSRS Monthly Report |
| Direct Billables – based on actuals for the month | Receipts |

Next Steps

Follow Ups

- PCQ and Budget
- Reporting Updates
- Invoicing
- Timeline

LIA Completes "Rates" PCQ/Budget

- Confirm Funded Slots → Identify the maximums
- Confirm Service Area
- Confirm Staffing Plan
- Develop Direct Billables Budget

DCYF Develops Contract Statement of Work

DCYF Routes Contract for Approvals and LIA Signatures

DCYF Executes Contract

Reflections

- Reflections and Discussion
 - Overall reflections
 - What more information is needed to build understanding?
 - Can we set a next meeting date now?



THANK YOU!!

