In-Service Training Framework: Initial Training Requirements Early Support for Infants and Toddlers (ESIT)

| Init | ial Training Requirements and Checklists | . 1 |
|------|--|-----|
| | Purpose | . 1 |
| | Timelines | . 1 |
| | FRC Credential | . 1 |
| | Required for Whom? | . 1 |
| | When Would an ESIT Professional be Required to Repeat Initial Training Requirements? | . 2 |
| | Step 1: Self-Paced Recorded Modules (Asynchronous) | . 2 |
| | Step 2: Live Seminars (Synchronous) | . 4 |
| Init | ial Training Checklists by Type of ESIT Professional | . 5 |
| | Family Resources Coordinator (FRC) | . 6 |
| | Lead FRC or FRC Supervisor | . 6 |
| | Direct or Consult ESIT Service Provider (Not an FRC) | . 7 |
| | ESIT Team Lead or Supervisor | . 7 |
| | Referral and Intake Coordinator | . 8 |
| | Agency or Program Administrator | . 8 |
| Live | e Seminar Training Calendar | . 9 |
| Ηον | w to Register for an ESIT Live Seminar | 14 |
| Fre | quently Asked Questions | 23 |

DCYF does not discriminate and provides equal access to its programs and services for all persons without regard to race, color, gender, religion, creed, marital status, national origin, sexual orientation, age, veteran's status, or presence of any physical, sensory, or mental disability.

If you would like free copies of this publication in an alternative format or language, please contact DCYF Constituent Relations at 1-800-723-4831 or email communications@dcyf.wa.gov



Initial Training Requirements and Checklists

Purpose

The purpose of this document is to provide information about the Initial Training Requirement component in the framework of the ESIT in-service training program. The framework is designed to provide all ESIT Professionals, including service providers, supervisors, intake and referral coordinators, and program administrators, with a common understanding of the fundamentals of ESIT services. This document details how to fulfill the Initial Training Requirements of the ESIT In-Service Training Framework.

Timelines

The Initial Training Requirement is a series of foundational trainings comprised of **two steps** and must be taken sequentially. Some trainings may be particular to the role and responsibilities of the ESIT professional. Use the <u>Individual Provider Checklist</u> section of this document to track particular requirements for each category of ESIT Professional.

The Initial Training Requirements courses are accessed through the DCYF Training Portal (https://dcyftraining.com/). The requirements are met when both steps 1 and 2 are completed sequentially and successfully within the first 6 months of hire.

FRC Credential

Beginning February 1, 2024, Family Resources Coordinators (FRC) in Washington State will receive an ESIT Credential once they complete their Initial Training Requirements and credential application.

To be considered fully trained and maintain their ESIT Credential, FRCs are required to complete 36 hours of continuing education over their three-year credential period. These hours must be tracked using the FRC Training Documentation Form and maintained in the FRCs personnel records, submitted with the credential renewal application, and may be requested by DCYF ESIT for verification. Additional information is included in the Initial ESIT FRC Credential Guidance.

Required for Whom?

The Initial Training Requirements apply to any newly hired or contracted ESIT Professional.

Newly hired or contracted ESIT Professionals are those who:

- work for or contract with an ESIT Provider Agency (PA), including those directly contracted to DCYF ESIT or through a County Lead Agency (CLA); and
- were hired or began their contract on July 1, 2021 or later; or
- worked as an ESIT Professional, left the field, then returned after July 1, 2021.

All ESIT Professionals are required to create an account in the DCYF Training Portal.

ESIT Professionals are:

- those who are employed or contracted by an ESIT PA to provide direct or consultative ESIT Services
- defined by CFR 303.13(b), and include Family Resources Coordinators (FRCs), educators, social workers, and therapists, such as occupational therapists, physical therapists, speech and language pathologists, etc.
- intake Coordinators and those processing referrals
- ESIT PA and CLA administrators

ESIT Professionals hired or contracted prior to July 1, 2021, are highly encouraged to complete the Initial Training Requirements.

Consult the ESIT Qualified Personnel Guidelines for specific information about ESIT Part C services and qualifications of each ESIT Professional and Provider type. <u>ESIT Qualified Provider</u> Guidelines

When Would an ESIT Professional be Required to Repeat Initial Training Requirements?

There are two scenarios when an ESIT Professional would need to repeat Steps 1 and 2 of the Initial Training Requirements.

- 1. If there was a lapse in service delivery for one year or more.
- FRCs who did not maintain their ESIT Credential by completing 36 hours of annual
 continuing education over their 3-year credential period, and let their credential lapse,
 will be considered un-credentialed. They will not be able to provide service coordination
 until they repeat Steps 1 and 2 of the training requirements, and reestablish their ESIT
 FRC Credential.

There may be other specific requirements, depending on individual circumstances. Contact dcyf.esittraining@dcyf.wa.gov to obtain requirements.

Step 1: Self-Paced Recorded Modules (Asynchronous)

The asynchronous portion is a series of self-paced recorded modules available within the DCYF Training Portal and total approximately 14 to 17 hours, depending on the individual ESIT Professional's requirements.

- All new ESIT Professionals must complete Step 1 within 30 days of hire.
- FRCs must complete Step 1 **prior** to the assignment of a caseload.
- Step 1 must be completed prior to Step 2 of the Initial Training Requirement.

The recorded modules include:

1. ESIT Introductory Training Modules (5.5 hours)

These modules introduce all ESIT Professionals to Part C of the Individuals with Disabilities Education Act (IDEA). The six modules detail how ESIT services are provided in Washington State and must be viewed in order. All six modules are required.

2. Child Outcome Summary (COS) Introductory Training Modules (2.75-5.25 hours)

These modules provide an overview of the COS process, including why and how COS data are collected, the Summary of Functional Performance, and how to analyze COS data for program improvement. A passing quiz score tracks the completion of each of the six modules. There are six modules in total, however not all ESIT Professionals are required to view modules 5 and 6. See below for more information.

COS Modules 1-4 (2.75 hours)

Modules 1-4 are required for the following types of ESIT Professionals:

- Service Providers: FRCs
- Service Providers: Other (developmental specialists, therapists, social workers, etc.)
- Intake and Referral Staff (including data entry and intake coordination)
- Administrators (ESIT PA and CLA Program Directors, Executive Directors, other Administrators).

COS Modules 5-6 (2.5 hours)

Modules 5-6 are required for:

- Administrators with both ESIT PAs and CLAs
- Program Directors, Executive Directors
- Lead FRCs

3. Transitional Data Management System (T-DMS) Modules (~2 hours)

This set of recorded videos covers topics including a systems overview, child records, IFSP development and transition. They are required for new FRCs, program administrators, intake coordinators and anyone else needing training prior to using the T-DMS.

4. Three-Pronged Approach (TPA) Protocol for Screening Vision and Hearing Modules (2.5 hours)

These modules provide training on how to conduct the TPA. All ESIT Professionals are required to take the TPA modules to (1) build awareness of risk factors associated with vision and hearing concerns and (2) prepare to fully participate in the development of plans to address any vision and/or hearing concerns identified.

Introductory Module: Background, Why's and When's (27min)

Participants will learn the background of the Three-Pronged Approach (TPA), why and when we focus on a child's hearing and vision, and how the TPA Module is organized.

Module 1: Risk Factors for Hearing and Vision and Prong I- Parent Interview (55min)

Participants will learn to identify risk factors associated with hearing and vision; identify parent interview responses that point to potential concerns regarding vision and hearing; and how to transfer results from Prong I to the TPA Summary Form.

Module 2: Prong II- Developmental Skills Checklist (36min)

Participants will understand why certain developmental skills were selected for Prong II, and how to assess their agency's evaluation/ assessment tools to see if TPA developmental skills are aligned with theirs. They also will learn to identify red flags associated with hearing and vision, and how to transfer results of Prong II to the TPA Summary Form.

Module 3: Prong II- Developmental Skills Checklist and Summary Form (36min)

Participants will learn to observe and identify signs and behaviors that might signal a vision or hearing concern. They will learn to complete Prong III and transfer results to the TPA Summary Form. Finally, they will learn to document hearing and vision screening results and create a Follow-Up Plan to ensure that appropriate next steps take place.

Step 2: Live Seminars (Synchronous)

The synchronous portion includes **three live virtual sessions**, and offers an opportunity for all ESIT Professionals to explore the implementation of ESIT services. Registration is completed through the DCYF Training Portal. The descriptions and learning objectives for the Live Seminars are as follows:

Live Seminar 1 of 3: Concepts and Practice that Guide ESIT Services (3 hours)

Learners will leave this three-hour session with an understanding of how the ESIT Guiding Principles guide services, the difference between domain based and functional child development, and how global child outcomes support the development of functional child and family outcomes.

Learning objectives:

- Explain how the seven ESIT Principles guide services
- Understand how the COS Process guides service delivery

Live Seminar 2 of 3: Culturally Responsive Assessment Practices (3 hours)

Learners will leave this three-hour session able to summarize four considerations for culturally responsive assessment, with an understanding of the difference between the Summary of Functional Development and the Present Levels of Development (PLOD), and how a family's

culture is taken into consideration when selecting the Child Outcome Summary (COS) descriptor statement.

Learning objectives:

- Summarize four considerations for culturally responsive assessment
- Explain the difference between the Summary of Functional Performance (SFP) and the Present Level of Development (PLOD).
- Explain ways to consider culture when selecting descriptor statements for COS

Live Seminar 3 of 3: Writing Functional IFSP Outcomes to Support Family-Centered Practice (3 hours)

During this three-hour session, learners will have the opportunity to review and develop high quality IFSP outcomes using the 7 quality components and gain an understanding of how coaching strategies support families in meeting outcomes.

Learning objectives:

- Create high quality IFSP outcomes using seven quality components
- Explain how quality outcomes support the ability to effectively coach families Prior to the registration for the first Live Seminar, all required self-paced modules in Step 1 for

Each live session is offered once per month. All three virtual sessions must be taken in sequential order, but not necessarily within the same month. ESIT Professionals can complete the live seminars in a variety of ways. For example, all three can be completed within one month by taking one session per week for three weeks, or within three months by taking one session per month.

Consult the Live Seminar Training Calendar for 2023-24 schedule.

the ESIT Professional's role must be completed.

Find detailed instructions for <u>registering for Live Seminars</u> in the DCYF Training Portal at the end of this document.

Initial Training Checklists by Type of ESIT Professional

The following checklists can be used to track the Initial Training Requirements for each of these categories of ESIT Professionals:

- FRCs and Lead FRCs includes anyone designated as an FRC, even if you have additional roles.
- <u>Direct or Consultative ESIT Service Providers</u>, and Team Lead/Supervisor, are, but not limited to, the following professionals,
 - Developmental Specialist (including Developmental Specialist Associate or Special Educator who provides Special Instruction)
 - Physical Therapist (including Physical Therapist Assistant)

- Occupational Therapist (including Occupational Therapist Assistant)
- Speech Language Pathologist (including Speech and Language Pathology Assistant)
- Social Worker
- Family Counselor
- o other ESIT Providers outlined in the ESIT "Qualified Provider Guidelines"
- <u>Intake or Referral Coordinator</u> whose primary role is to process referrals and conduct or coordinate intake visits.
- <u>ESIT Program Administrator</u> including program directors, executive directors, or other administrators with an ESIT Provider Agency or County Lead Agency Provider Agency.

Family Resources Coordinator (FRC)

Select the following role in the training portal: ESIT Service Provider - FRC Step 1: Asynchronous (Self-Paced Recorded Modules)

- o ESIT Introductory Training Modules 1-6
- Child Outcome Summary (COS) Introductory Training Modules 1-4
- o T-DMS Training Modules Required for system users only
- Three-Pronged Approach (TPA) Required if hired after July 1, 2023

After completion of Step 1, you may receive your assigned caseload.

Step 2: Synchronous (Live Seminars)

- Live Seminar #1 of 3
- Live Seminar #2 of 3
- Live Seminar #3 of 3

Congratulations! You have completed your ESIT Initial Training Requirements. You are ready to apply for the FRC ESIT Credential!

Step 3: Continuing Professional Development

To maintain their ESIT Credential and be considered fully trained, FRCs must complete 36 hours of continuing education over their 3-year credential period and re-apply for the ESIT Credential before expiration.

Lead FRC or FRC Supervisor

Select the following role in the training portal: ESIT Service Provider - FRC Step 1: Asynchronous (Self-Paced Recorded Modules)

- ESIT Introductory Training Modules 1-6
- Child Outcome Summary (COS) Introductory Training Modules 1-6
- T-DMS Training Modules Required for system users only
- o Three-Pronged Approach (TPA) Required if hired after July 1, 2023

After completion of Step 1, you may receive your assigned caseload.

Step 2: Synchronous (Live Seminars)

- Live Seminar #1 of 3
- Live Seminar #2 of 3
- Live Seminar #3 of 3

Congratulations! You have completed your ESIT Initial Training Requirements. You are ready to apply for the FRC ESIT Credential!

Step 3: Continuing Professional Development

To maintain their ESIT Credential and be considered fully trained, FRCs must complete 36 hours of continuing education over their 3-year credential period and re-apply for the ESIT Credential before expiration.

Direct or Consult ESIT Service Provider (Not an FRC)

Select the following role in the training portal: ESIT Provider – Other

Step 1: Asynchronous (Self-Paced Recorded Modules)

- ESIT Introductory Training Modules 1-6
- o Child Outcome Summary Introductory Training Modules 1-4
- T-DMS Training Modules Required for system users only
- o Three-Pronged Approach (TPA) Required if hired after July 1, 2023

Step 2: Synchronous (Live Seminars)

- Live Seminar #1 of 3
- Live Seminar #2 of 3
- Live Seminar #3 of 3

Congratulations! You have completed your ESIT Initial Training Requirements.

Step 3: Continuing Professional Development

Ongoing continuing education requirements are determined by the ESIT Qualified Provider Guidelines and/or your professional license.

ESIT Team Lead or Supervisor

Select the following role in the training portal: ESIT Provider - Other

Step 1: Asynchronous (Self-Paced Recorded Modules)

- ESIT Introductory Training Modules 1-6
- Child Outcome Summary Introductory Training Modules 1-6

- T-DMS Training Modules Required for system users only
- o Three-Pronged Approach (TPA) Required if hired after July 1, 2023

Step 2: Synchronous (Live Seminars)

- Live Seminar #1 of 3
- Live Seminar #2 of 3
- Live Seminar #3 of 3

Congratulations! You have completed your ESIT Initial Training Requirements.

Step 3: Continuing Professional Development

Ongoing continuing education requirements are determined by the ESIT Qualified Provider Guidelines and/or your professional license.

Referral and Intake Coordinator

Select the following role in the training portal: ESIT Intake and Referral

Step 1: Asynchronous (Self-Paced Recorded Modules)

- ESIT Introductory Training Modules 1-6
- Child Outcome Summary Introductory Training Modules 1-4
- T-DMS Training Modules Required for system users only
- o Three-Pronged Approach (TPA) Required if hired after July 1, 2023

Step 2: Synchronous (Live Seminars)

- Live Seminar #1 of 3
- Live Seminar #2 of 3
- o Live Seminar #3 of 3

Congratulations! You have completed your ESIT Initial Training Requirements.

Step 3: Ongoing Professional Development

Ongoing continuing education requirement are determined by the ESIT Qualified Provider Guidelines and/or your professional license.

Agency or Program Administrator

Select the following role in the training portal: ESIT Agency Admin

Step 1: Asynchronous (Self-Paced Recorded Modules)

- ESIT Introductory Training Modules 1-6
- Child Outcome Summary Introductory Training Modules 1-6
- T-DMS Training Modules Required for system users only

o Three-Pronged Approach (TPA) Required if hired after July 1, 2023

Step 2: Synchronous (Live Seminars)

- Live Seminar #1 of 3
- o Live Seminar #2 of 3
- Live Seminar #3 of 3

Congratulations! You have completed your ESIT Initial Training Requirements.

Step 3: Ongoing Professional Development

Ongoing continuing education requirement are determined by the ESIT Qualified Provider Guidelines and/or your professional license.

Live Seminar Training Calendar

September

| Training Title | Date | Time | Registration |
|-----------------------------------|----------|---------------|---------------------------|
| ESIT Live Seminar 3 of 3: Writing | 09/26/23 | 9:00 a.m12:00 | Click here to register in |
| Functional IFSP Outcomes | | p.m. | the DCYF Training Portal |

October

| Training Title | Date | Time | Registration |
|------------------------------------|----------|---------------|---------------------------|
| ESIT Live Seminar 1 of 3: Concepts | 10/11/23 | 9:00 a.m12:00 | Click here to register in |
| and Practices that Guide ESIT | | p.m. | the DCYF Training Portal |
| Services | | | |
| ESIT Live Seminar 2 of 3: | 10/18/23 | 9:00 a.m12:00 | Click here to register in |
| Culturally Responsive Assessment | | p.m. | the DCYF Training Portal |
| Practices | | | |
| ESIT Live Seminar 3 of 3: Writing | 10/25/23 | 9:00 a.m12:00 | Click here to register in |
| Functional IFSP Outcomes | | p.m. | the DCYF Training Portal |

November

| Training Title | Date | Time | Registration |
|------------------------------------|----------|---------------|---------------------------|
| ESIT Live Seminar 1 of 3: Concepts | 11/07/23 | 9:00 a.m12:00 | Click here to register in |
| and Practices that Guide ESIT | | p.m. | the DCYF Training Portal |
| Services | | | |
| ESIT Live Seminar 2 of 3: | 11/14/23 | 9:00 a.m12:00 | Click here to register in |
| Culturally Responsive Assessment | | p.m. | the DCYF Training Portal |
| Practices | | | |

| Training Title | Date | Time | Registration |
|-----------------------------------|----------|---------------|---------------------------|
| ESIT Live Seminar 3 of 3: Writing | 11/21/23 | 9:00 a.m12:00 | Click here to register in |
| Functional IFSP Outcomes | | p.m. | the DCYF Training Portal |

January

| Training Title | Date | Time | Registration |
|------------------------------------|----------|---------------|---------------------------|
| ESIT Live Seminar 1 of 3: Concepts | 01/10/24 | 9:00 a.m12:00 | Click here to register in |
| and Practices that Guide ESIT | | p.m. | the DCYF Training Portal |
| Services | | | |
| ESIT Live Seminar 2 of 3: | 01/17/24 | 9:00 a.m12:00 | Click here to register in |
| Culturally Responsive Assessment | | p.m. | the DCYF Training Portal |
| Practices | | | |
| ESIT Live Seminar 3 of 3: Writing | 01/24/24 | 9:00 a.m12:00 | Click here to register in |
| Functional IFSP Outcomes | | p.m. | the DCYF Training Portal |

February

| Training Title | Date | Time | Registration |
|--|----------|-----------------------|--|
| ESIT Live Seminar 1 of 3: Concepts and Practices that Guide ESIT | 02/06/24 | 9:00 a.m12:00 p.m. | Click here to register in the DCYF Training Portal |
| Services | | · | |
| ESIT Live Seminar 2 of 3: Culturally Responsive Assessment Practices | 02/13/24 | 9:00 a.m12:00 p.m. | Click here to register in the DCYF Training Portal |
| ESIT Live Seminar 3 of 3: Writing Functional IFSP Outcomes | 02/20/24 | 9:00 a.m12:00 p.m. | Click here to register in the DCYF Training Portal |

March

| Training Title | Date | Time | Registration |
|--|----------|-----------------------|--|
| ESIT Live Seminar 1 of 3: Concepts and Practices that Guide ESIT Services | 03/06/24 | 9:00 a.m12:00 p.m. | Click here to register in the DCYF Training Portal |
| ESIT Live Seminar 2 of 3: Culturally Responsive Assessment Practices | 03/13/24 | 9:00 a.m12:00 p.m. | Click here to register in the DCYF Training Portal |
| ESIT Live Seminar 3 of 3: Writing Functional IFSP Outcomes | 03/20/24 | 9:00 a.m12:00 p.m. | Click here to register in the DCYF Training Portal |

April

| Training Title | Date | Time | Registration |
|------------------------------------|----------|---------------|---------------------------|
| ESIT Live Seminar 1 of 3: Concepts | 04/09/24 | 9:00 a.m12:00 | Click here to register in |
| and Practices that Guide ESIT | | p.m. | the DCYF Training Portal |
| Services | | | |
| ESIT Live Seminar 2 of 3: | 04/16/24 | 9:00 a.m12:00 | Click here to register in |
| Culturally Responsive Assessment | | p.m. | the DCYF Training Portal |
| Practices | | | |
| ESIT Live Seminar 3 of 3: Writing | 04/23/24 | 9:00 a.m12:00 | Click here to register in |
| Functional IFSP Outcomes | | p.m. | the DCYF Training Portal |

May

| Training Title | Date | Time | Registration |
|------------------------------------|------------|---------------|---------------------------|
| ESIT Live Seminar 1 of 3: Concepts | 05/14/24 | 9:00 a.m12:00 | Click here to register in |
| and Practices that Guide ESIT | (new date) | p.m. | the DCYF Training Portal |
| Services | | | |
| ESIT Live Seminar 2 of 3: | 05/21/24 | 9:00 a.m12:00 | Click here to register in |
| Culturally Responsive Assessment | (new date) | p.m. | the DCYF Training Portal |
| Practices | | | |
| ESIT Live Seminar 3 of 3: Writing | 05/28/24 | 9:00 a.m12:00 | Click here to register in |
| Functional IFSP Outcomes | (new date) | p.m. | the DCYF Training Portal |

July

| Training Title | Date | Time | Registration |
|------------------------------------|-----------|---------------|---------------------------|
| ESIT Live Seminar 1 of 3: Concepts | Tuesday | 9:00 a.m12:00 | Click here to register in |
| and Practices that Guide ESIT | 7/23/24 | p.m. | the DCYF Training Portal |
| Services | | | |
| ESIT Live Seminar 2 of 3: | Wednesday | 9:00 a.m12:00 | Click here to register in |
| Culturally Responsive Assessment | 7/24/24 | p.m. | the DCYF Training Portal |
| Practices | | | |
| ESIT Live Seminar 3 of 3: Writing | Thursday | 9:00 a.m12:00 | Click here to register in |
| Functional IFSP Outcomes | 7/25/24 | p.m. | the DCYF Training Portal |

August

| Training Title | Date | Time | Registration |
|------------------------------------|-----------|---------------|---------------------------|
| ESIT Live Seminar 1 of 3: Concepts | Wednesday | 9:00 a.m12:00 | Click here to register in |
| and Practices that Guide ESIT | 8/7/24 | p.m. | the DCYF Training Portal |
| Services | | | |
| ESIT Live Seminar 2 of 3: | Wednesday | 9:00 a.m12:00 | Click here to register in |
| Culturally Responsive Assessment | 8/14/24 | p.m. | the DCYF Training Portal |
| Practices | | | |
| ESIT Live Seminar 3 of 3: Writing | Wednesday | 9:00 a.m12:00 | Click here to register in |
| Functional IFSP Outcomes | 8/21/24 | p.m. | the DCYF Training Portal |

September

| Training Title | Date | Time | Registration |
|------------------------------------|-----------|---------------|---------------------------|
| ESIT Live Seminar 1 of 3: Concepts | Tuesday | 9:00 a.m12:00 | Click here to register in |
| and Practices that Guide ESIT | 9/3/24 | p.m. | the DCYF Training Portal |
| Services | | | |
| ESIT Live Seminar 2 of 3: | Wednesday | 9:00 a.m12:00 | Click here to register in |
| Culturally Responsive Assessment | 9/4/24 | p.m. | the DCYF Training Portal |
| Practices | | | |
| ESIT Live Seminar 3 of 3: Writing | Thursday | 9:00 a.m12:00 | Click here to register in |
| Functional IFSP Outcomes | 9/5/24 | p.m. | the DCYF Training Portal |

October

| Training Title | Date | Time | Registration |
|------------------------------------|----------|---------------|---------------------------|
| ESIT Live Seminar 1 of 3: Concepts | Tuesday | 9:00 a.m12:00 | Click here to register in |
| and Practices that Guide ESIT | 10/8/24 | p.m. | the DCYF Training Portal |
| Services | | | |
| ESIT Live Seminar 2 of 3: | Tuesday | 9:00 a.m12:00 | Click here to register in |
| Culturally Responsive Assessment | 10/15/24 | p.m. | the DCYF Training Portal |
| Practices | | | |
| ESIT Live Seminar 3 of 3: Writing | Tuesday | 9:00 a.m12:00 | Click here to register in |
| Functional IFSP Outcomes | 10/22/24 | p.m. | the DCYF Training Portal |

November

| Training Title | Date | Time | Registration |
|------------------------------------|---------|---------------|---------------------------|
| ESIT Live Seminar 1 of 3: Concepts | Tuesday | 9:00 a.m12:00 | Click here to register in |
| and Practices that Guide ESIT | 11/5/24 | p.m. | the DCYF Training Portal |
| Services | | | |

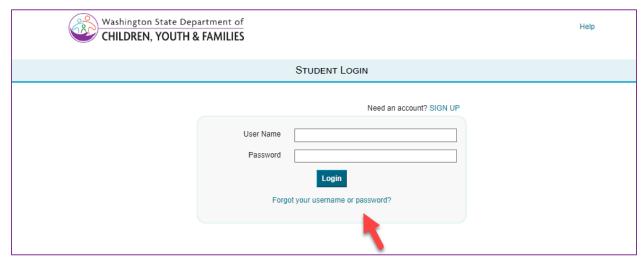
| Training Title | Date | Time | Registration |
|-----------------------------------|-----------|---------------|---------------------------|
| ESIT Live Seminar 2 of 3: | Wednesday | 9:00 a.m12:00 | Click here to register in |
| Culturally Responsive Assessment | 11/6/24 | p.m. | the DCYF Training Portal |
| Practices | | | |
| ESIT Live Seminar 3 of 3: Writing | Thursday | 9:00 a.m12:00 | Click here to register in |
| Functional IFSP Outcomes | 11/7/24 | p.m. | the DCYF Training Portal |

For questions about available professional development opportunities and training requirements, email dcyf.esittraining@dcyf.wa.gov.

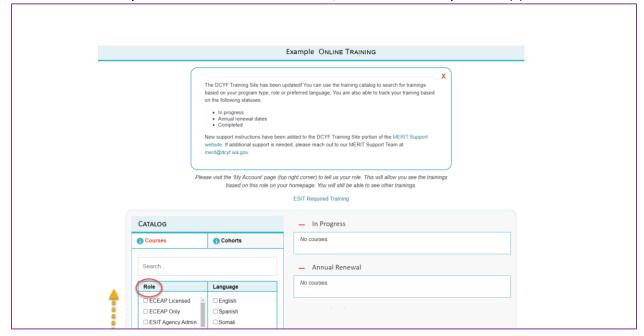
How to Register for an ESIT Live Seminar

1. Login to your DCYF Training Site account at www.dcyftraining.com.

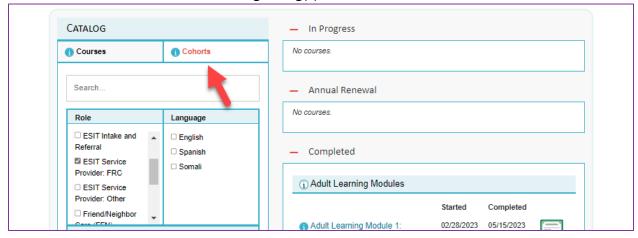
Note: Instructions for creating an account can be found on the <u>DCYF ESIT webpage</u>, under the heading "How to Complete Online Training".



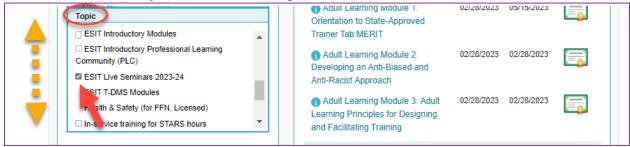
2. Make sure your ESIT role is selected. If not, **click** the box for your role(s).



3. Click Cohorts to see the catalog listing(s) for ESIT Live Seminars.

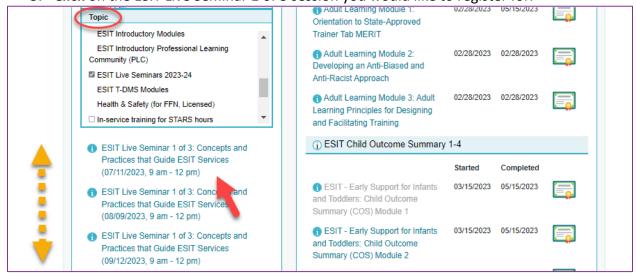


Scroll to the Topic area of the catalog, and select ESIT Live Seminars 2023-24.



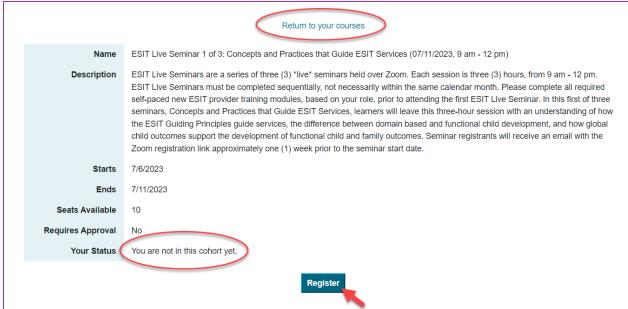
Available options for all three sessions in the series should now appear under the **Topic** box.

5. **Click** on the ESIT Live Seminar 1 of 3 session you would like to register for.

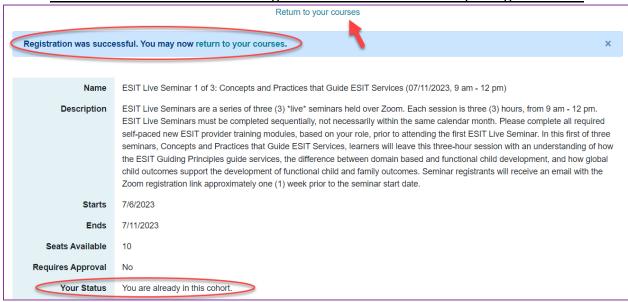


Session details will appear. Your status will show you are not in this cohort yet. Click
Register to enroll. If this isn't the session you want, click Return to your courses to go
back without registering. Do not register for more than one of the same session.

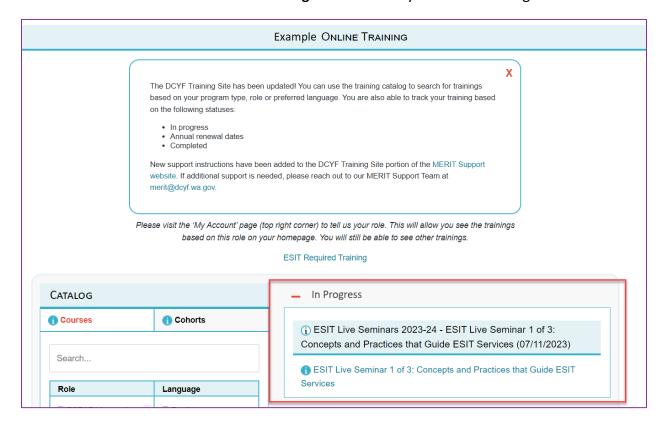
Note: You will need to register for each of the three sessions in the ESIT Live Seminars series separately. Sessions must be completed in order, but not necessarily in the same month. Prior to attending, please complete all required self-paced new provider training modules.



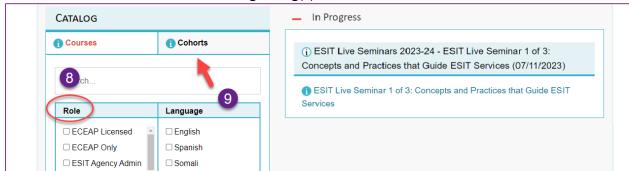
7. Once you register, you will see confirmation. Your status now shows you in the cohort. Click Return to your courses to go back. Note: Approximately one week prior, you will receive an email with the Zoom registration link for the session you registered for.



The session will now show under the In Progress section of your DCYF Training Site account.



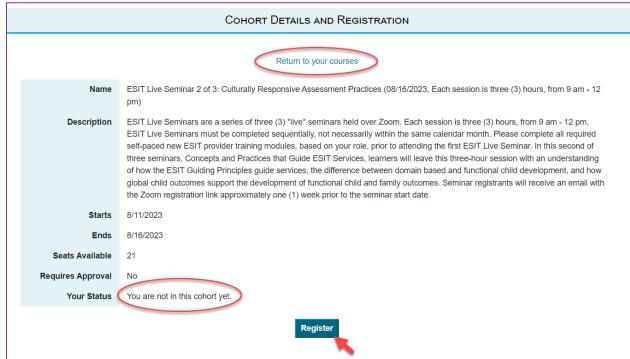
- 8. Register for the remaining sessions in the three-part ESIT Live Seminar series from your DCYF Training Site account. Make sure your ESIT role is selected. If not, **click** the box for your role(s).
- 9. Click **Cohorts** to see the catalog listing(s) for ESIT Live Seminars 2 of 3.



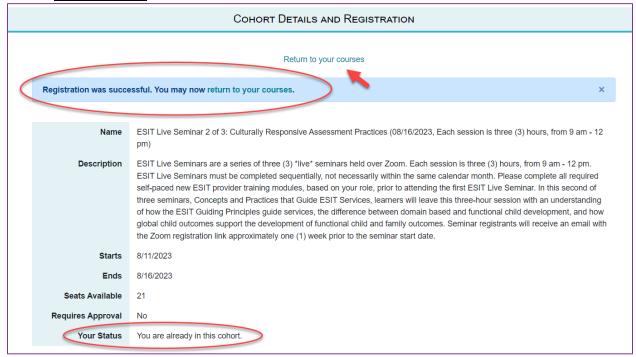
10. Available session options should now appear under the **Topic** box. **Click** on the next ESIT Live Seminar session you would like to register for.



11. Details about the session will appear. Your status will show you are not in this cohort yet. **Click Register** to enroll. If this isn't the session you want, click Return to your courses to go back without registering. **Note:** <u>Do not register for more than one session</u>.

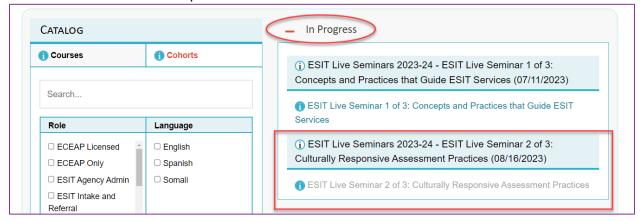


12. After you register, you will see confirmation. Your status now shows you are in the cohort. **Click on Return to your courses** to go back. **Note:** Approximately one week prior, you will receive an email with the Zoom registration link for the session you registered for.

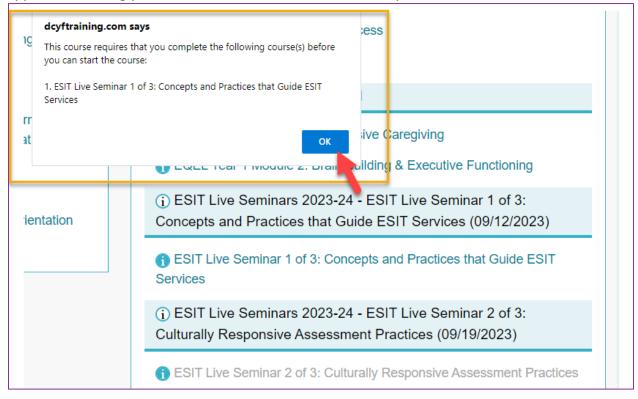


The session will now show under the **In Progress** section of your DCYF Training Site account.

Note: The heading for ESIT Live Seminar 2 of 3 is greyed out. This indicates that ESIT Live Seminar 1 of 3 must be completed first.

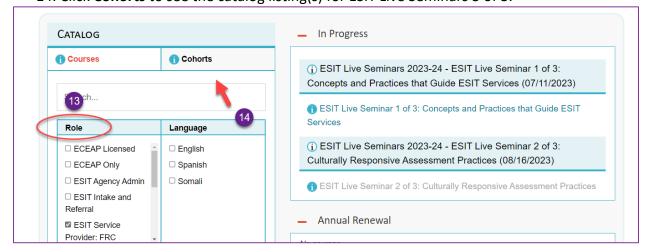


Note: If you click on a session before the one prior has been completed, a notification will appear, reminding you that ESIT Live Seminars must be completed in order.



Note: You will need to register for each of the ESIT Live Seminars in the 3-part series separately.

- 13. Register for the remaining ESIT Live Seminar session from your DCYF Training Site account. Make sure your ESIT role is selected. If not, **click** the box for your role(s).
- 14. Click **Cohorts** to see the catalog listing(s) for ESIT Live Seminars 3 of 3.

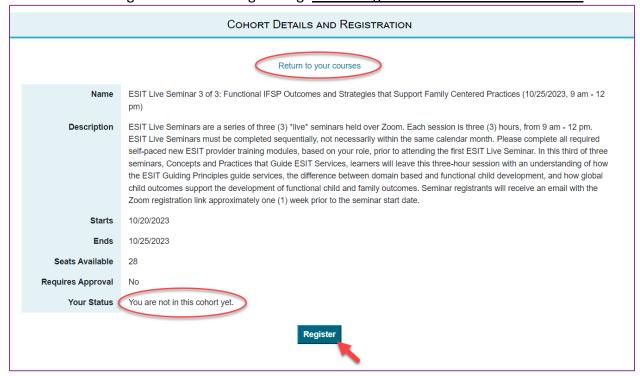


Available session options should now appear under the **Topic** box.

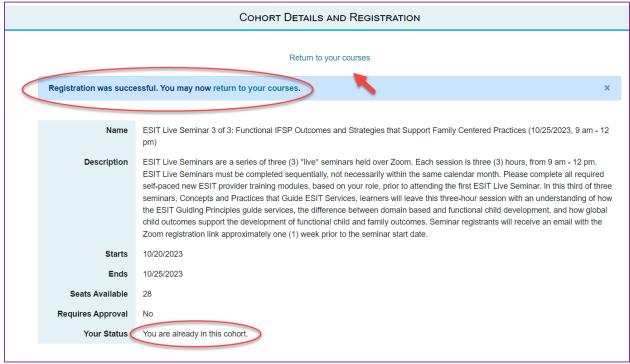
15. Click on the ESIT Live Seminar 3 of 3 session you would like to register for.



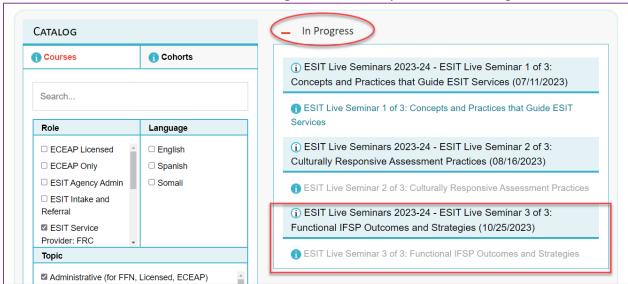
16. Details about the session will appear. Your status will show you are not in this cohort yet. **Click Register** to enroll. If this isn't the session you want, click Return to your courses to go back without registering. <u>Do not register for more than one session</u>.



17. You will see a confirmation. Your status now shows you are in the cohort. **Click on Return to your courses** to go back. **Note:** <u>Approximately one week prior, you will receive an email with the Zoom registration link for the session you registered for.</u>



The session will now show under the In Progress section of your DCYF Training Site account.



Note: The headings for ESIT Live Seminars 2 of 3 and 3 of 3 are greyed out. This is because ESIT Live Seminars 1 of 2 and 2 of 3 must be completed before ESIT Live Seminar 3 of 3 can be taken.

Need Help with Registration?

If you need help registering or making a change to an existing registration, please contact training@dcyf.wa.gov.

Frequently Asked Questions

Type of Service Provider

Q: Are contracted ESIT Service Providers required to complete the Initial Training?

A: Yes. Per DCYF ESIT contracts, all ESIT Service Providers, employed or contracted after 7/1/21, are required to complete Step 1 and Step 1 of the Initial Training Requirements. Exceptions include T-DMS modules which are only required for those who will access the system, and the TPA modules which are only required for those hired or contracted after 7/1/23.

Q: I now work for a different ESIT Provider Agency. Does my training completion carry over to my new employer?

A: Any ESIT Service Provider, regardless of role, who becomes employed by another ESIT Provider Agency (PA) must update their organization in their DCYF Learning Portal account. All previously completed training will carry over to the new ESIT Provider Agency. If an ESIT provider has a new role within their current agency or at a new ESIT provider agency, additional training may be required.

Q: What if it takes me longer than the required time to complete the required trainings?

A: Newly hired or contracted ESIT Professionals must complete the Initial Training Requirements (Steps 1 and 2) within six months of hire. It is the responsibility of the ESIT PA administrator and/or supervisor to prioritize the completion of the required training within the given timeframe. DCYF ESIT Technical Assistance Specialists can support agencies in developing a plan to meet this contract requirement if compliance is a concern.

Repeating Initial Training Requirements

Q: I previously completed my ESIT Training Requirements but left my agency. I was working at a non-ESIT employer for over a year but am now working for another ESIT PA. What do I need to do?

A: When there is a lapse in service delivery for one year or more, Steps 1 and 2 of the Initial Training Requirements need to be completed again. This applies to all ESIT professionals.

Q: I supervise an ESIT service provider who began working in 2017. They were on leave from August 2020 to August 2021. Do they need to complete the Initial Training Requirements if they are not really a newly hired provider?

A: Yes, any provider in this situation would need to complete their Initial Training Requirements if they became employed (or re-employed) after July 1, 2021, when these new requirements were implemented.

Q: I have been working as an FRC for 3 years and completed my Initial Training Requirements within my first six months of hire. I have not completed and kept a record of 12 hours of continuing education. What do I need to do to be considered fully trained?

A: To be considered fully trained, FRCs must maintain a record of 36 hours of ongoing training during their ESIT Credential three-year period. When this does not happen, the FRC must complete Steps 1 and 2 of the Initial Training Requirements and re-apply for the ESIT Credential.

There may be other specific requirements, depending on individual circumstances. Contact dcyf.esittraining@dcyf.wa.gov to obtain requirements.

Live Seminars (Step 2 of Initial Training)

Q: Can the Live Seminars be recorded and accessed by those who are unable to attend them live?

A: No. The Live Seminars are interactive and include break out activities, therefore they are not designed to be watched later. An integral component of the live sessions is the ability to interact with and learn from other professionals. This includes professionals from the same discipline as well as those from other disciplines, backgrounds, and areas of experience and expertise. DCYF ESIT believes this type of active participation enhances the learning journey and cannot be duplicated with passive learning participation through a recorded session.

Q: Can ESIT add Live Seminar options on other days of the week, beyond Tuesday and Wednesday?

A: For now, ESIT is only able to offer Tuesdays and Wednesday training dates, on an alternating monthly schedule.

Q: Will there be a limit to the number of participants for each training offered?

A: Registration will be limited to 50 participants per Live Seminar. However, ESIT will reevaluate as the year progresses based on need.

Accommodations

If you would like to request accommodations for a training, please email dcyc.esittraining@dcyf.wa.gov.

Questions?

For training related questions, please email dcyc.esittraining@dcyf.wa.gov.