# ECLIPSE

Early Childhood Education and Assistance Program (ECEAP) Early Learning Division | July 2024

www.dcyf.wa.gov



### **ECLIPSE** is an acronym that stands for **E**arly **C**hildhood **Intervention P**revention **Se**rvices

A Trauma-informed, Healing Centered, Center- Based Intervention and Treatment services for Families with Young Children.



### Fair Start for Kids Act

DCYF shall administer ECLIPSE services to provide therapeutic care and specialized treatment.

Funding provided for the expansion of services is intended to serve new geographic areas not currently served by ECLIPSE services. These must focus first on children and families furthest from opportunity as defined by income and be delivered by programs that emphasize greater racial equity.

https://dcyf.wa.gov/about/government-affairs/fair-start-for-kids-act







## Vision




Honoring the complexities of intersectional familial needs



Identifying strengths and meeting needs from birth to Kindergarten



**Protecting** children from systemic harm through continuity of care



**Connecting** families with intergenerational trauma to resources



**Providing** consistency through early learning to elementary



Washington State Department of CHILDREN, YOUTH & FAMILIES

### **ECLIPSE History**





# Tenets of an Integrated Approach

#### Dual Enrollment

• ECEAP and Early ECEAP high quality comprehensive early learning model will be paired with ECLIPSE mental health supports and services and expanded to additional programs throughout the state guided by data on critical mental health needs

#### Efficient Braided Funding

• ECEAP, B-3 ECEAP and ECLIPSE funds will be layered to meet the therapeutic needs of children and families enrolled in ECEAP and B-3 ECEAP

#### Strong Data

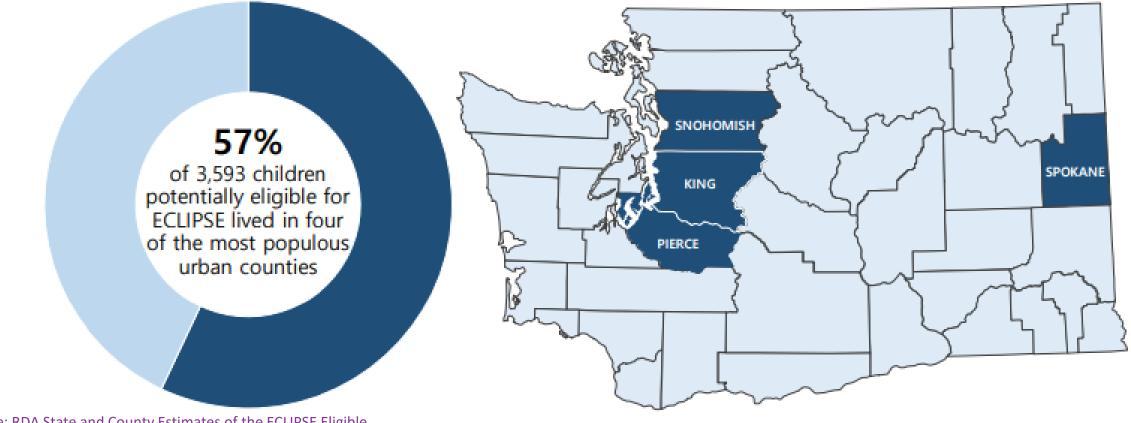
• ECLIPSE services will be integrated into the Early Learning Management System (ELMS), which houses ECEAP and B-3 ECEAP administrative data and child and family assessments.

#### High-Quality Tiered Supports

• Following capacity for further data collection, individualized child and family interventions and classroom adaptations and supports will be analyzed for quality and effectiveness.



#### Residence of Children Potentially Eligible for ECLIPSE

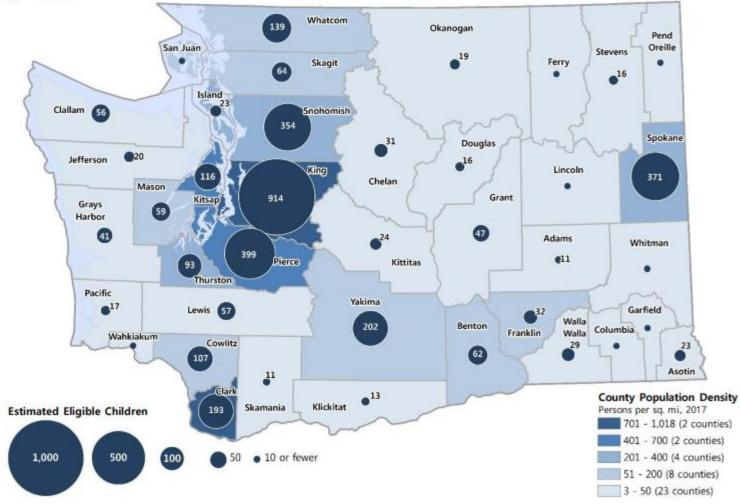


Source: RDA State and County Estimates of the ECLIPSE Eligible Population



Washington State Department of CHILDREN, YOUTH & FAMILIES

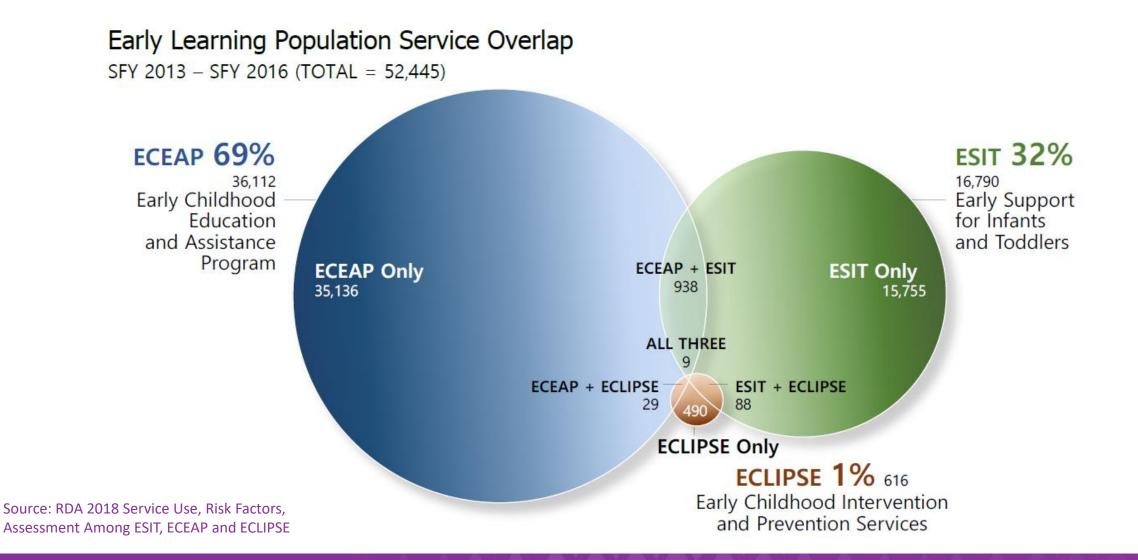
Estimate of ECLIPSE Eligible Children by County and Population Density TOTAL = 3,593



Source: RDA State and County Estimates of the ECLIPSE Eligible Population



Washington State Department of CHILDREN, YOUTH & FAMILIES





### The Continuum of Infant Early Childhood Mental Health (IECMH) Services

### Promotion

Promotion services are universal and focused on distributing information and resources to support strong child-caregiver relationships, healthy development, and early learning.

# Prevention

• **Prevention** services identify and reduce conditions that lead to disruption in social-emotional well-being and strengthen the capacities of young children and their families

### Intervention

**Source**-REDEFINING QUALITY: Providing Infant and Early Childhood Mental Health Support to Fully Meet the Diverse Needs of Families, Perigee Fund, June 2021



Washington State Department of CHILDREN, YOUTH & FAMILIES

# Treatment

- Intervention provides services and support for young children who have developmental delays or disabilities, who are at risk of poor outcomes due to experiencing biological, familial, and /or environmental risk factors.
  - Treatment services are designed to alleviate distress and facilitate healthy development and behavior for young children and families who are experiencing trauma and other mental health challenges.

### Infant Early Childhood Mental Health System

ECLIPSE is part of a larger IECMH system of work. This work includes services that fall into the following categories. Some Examples include:

Promotion	Prevention	Intervention Treatment		Treatment
Maternal Mental Health and Newborn Care, Home Visiting,				
Early Care / Education: B-5 years ECEAP, B-5 Head Start, Infant Early Childhood Mental Health (IECMHC) Consultation, and other Early Care and Education Programming				
Coaching, Home Visiting, B-5 ECEAP, Early Head Start, Head Start, and other Early Care and Education Programming				
			ECLIPSE, Clinical Mer Early Support for In Early Childhood S	fants and Toddlers,
			Early Intervention, Ea Education, Other Cli services, Wrap-arou	nical Mental Health
Child Walfara System				

**Child Welfare System** 



# ECLIPSE Eligibility: Who is ECLIPSE for?

- Families with children age Birth to 5 years old that are experiencing the highest level of risk factors and extreme stress.
- Families working with DCYF-Child Welfare/CPS Social Workers or ICW Child Welfare workers (from voluntary to child removal) and referred to Early ECEAP/ECEAP by Child Welfare Early Learning Navigators (CWELN).
- Child and families who are categorically eligible for Early ECEAP/ECEAP based on priority points developed for Early ECEAP/ECEAP.





- Catholic Family Charities Yakima County
- Child Haven King/Pierce County
- ESD 101 Ferry/Stevens/Spokane Counties
- PSESD King County
- Snohomish Snohomish County
- Chief Leschi Pierce County
- Voices of Tomorrow –King County
- Chelan Douglas Child Services Association– Chelan & Douglas County
- Multicultural Child and Family Hope Center Pierce County
- ESD 112 Clark/Klickitat/Pacific County
- ESD 123 Adams/Benton/Franklin/Grant/Walla Walla

#### Department of Children, Youth, and Families Regional Structure



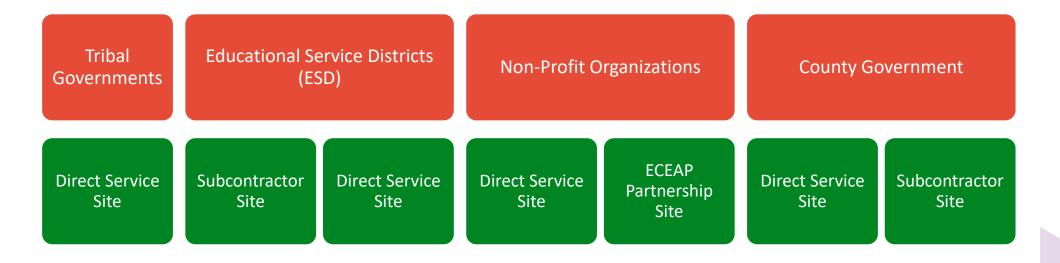
WASHINGTON STATE Department of Children, Youth, and Families





## **ECLIPSE Contractor Models**







Washington State Department of CHILDREN, YOUTH & FAMILIES

# **ECLIPSE Classroom Models**

#### Inclusive

- Can be any combination of:
  - ECLIPSE
  - Developmental Preschool
  - Child Care
  - Private Pay
  - Head Start/Early Head Start
  - B-5 ECEAP

#### **Community Model**

- Licensed mental health agencies offer trauma specific interventions with staff, children, and families
- Works within SD/WD ECEAP Models in their local community



# Minimum Service Delivery Requirements (MSDR)

Recruitment and Outreach Efforts MSDR 1	Eligibility Review MSDR 2	Eligibility Prioritization MSDR 3	ECLIPSE Enrollment MSDR 4
Screenings MSDR 5	Strengths and Needs Assessment MSDR 6	Multi-Disciplinary Meetings MSDR 7	Family Care Plan MSDR 8
Referrals MSDR 9	Individualized Tiered Supports MSDR 10	Transition Planning MSDR 11	Transportation MSDR 12
Staff Professional Development MSDR 13	Data Entry Requirements MSDR 15	Summer Service Activities MSDR 16	Pilot Activities MSDR 17



Washington State Department of CHILDREN, YOUTH & FAMILIES

See MSDR 14 on next slide

### MSDR 14: Staff Required Roles

ECLIPSE Program Manager Mental Health Professional Child and Family Support Staff



### **For More Information Contact:**

Xyzlora Brownell - xyzlora.brownell@dcyf.wa.gov ECLIPSE Infant and Early Childhood Mental Health Manager

### Veronica Santangelo – veronica.santangelo@dcyf.wa.gov ECLIPSE Specialist

